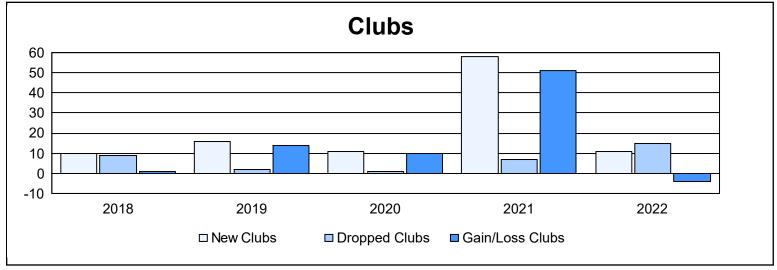
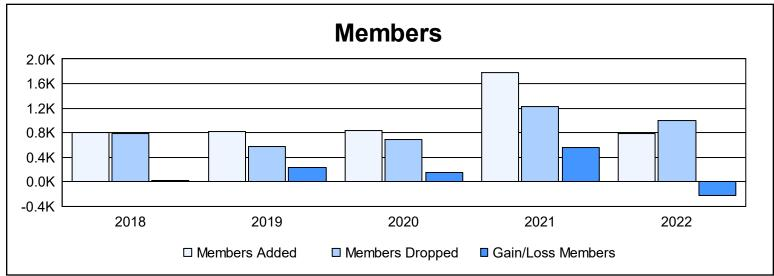
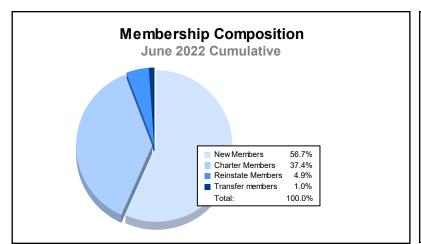
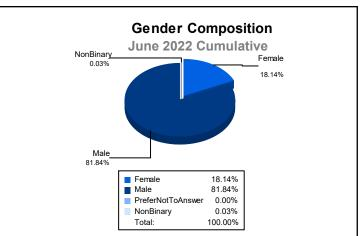
District 320 D As of June 2022 Cumulative

Year	New Clubs	Dropped Clubs	Gain/ Loss Clubs	New Members	Charter Members	Reinstate Members	Transfer Members	Total Member Added	Total Members Dropped	Gain/ Loss Members
2017-2018	10	9	1	490	244	64	9	807	787	20
2018-2019	16	2	14	248	484	64	20	816	582	234
2019-2020	11	1	10	287	510	15	27	839	690	149
2020-2021	58	7	51	418	1,342	15	3	1,778	1,228	550
2021-2022	11	15	-4	443	292	38	8	781	1,005	-224
Average	21	7	14	377	574	39	13	1,004	858	146









MBR0065 Page 2 of 2 6/8/2023 7:59:04AM